Mapping Cincinnati's Manufacturing Support Ecosystem



Acknowledgements and Thanks

Thank you to Lee Wellington and Katy Stanton from the Urban Manufacturing Alliance and Laura Wolf-Powers, PhD, from the City University of New York Hunter College for their guidance on this research. We received helpful support with data collection from Matthew Anthony, founder and executive director of Cincinnati Made. Thank you to Tanu Kumar at Pratt Center for Community Development and Case Wyse at Pratt Institute's Spatial Analysis and Visualization Initiative for their additional analysis of manufacturing data at the metropolitan level. Finally, thank you to the survey respondents and focus group participants for their time and insights.

REPORT DESIGN Maria Klushina

All images courtesy of UMA unless otherwise noted.

June 2018

¹ Organizations included in this ecosystem map participated in our *State of Urban Manufacturing* study; UMA does not represent this constitutes a comprehensive list of organizations that serve makers and manufacturers in Cincinnati. Our hope is that this encourages local partners to compile a fuller listing and keep it up-to-date as the support landscape changes over time.

² For the purpose of our study, region is geographically larger than a city and smaller than state; however, a region may contain portions of more than one state.

Contents

About the *State of Urban Manufacturing*

About the Urban Manufacturing Alliance 4

5

4

Services Provided 6 7 Service Provider Overview 9 **Business Operations** 10 Access to Capital 11 **Product Development** 12 **Real Estate** 13 Workforce Development **Community Building/Ombudsman Services** 14

Methodology for the Ecosystem Mapping Process Manufacturing Subsectors and Geographies Served

| Manufacturing Subsectors Served | 15 |
|-----------------------------------|----|
| Subsectors and Geographies Served | 16 |

15

About the State of Urban Manufacturing

The Urban Manufacturing Alliance conceived the *State of Urban Manufacturing* study as a way to give policymakers, economic development practitioners, and workforce training providers information they can use to make strategic decisions to support urban manufacturers. Longer term, this information may serve as a foundation to expand understanding across the economic development field. To inform this national research, UMA collected information directly from hundreds of manufacturers across six pilot cities — including more than 100 in Cincinnati on the nature of their businesses and the challenges they face; the research team also spoke with a variety of organizations that aim to support these firms. Those support organizations informed the following Ecosystem Map. Its intent is to help producers and the organizations that support them match the right resources to businesses' needs.

About the Urban Manufacturing Alliance

The Urban Manufacturing Alliance is a national coalition of organizations that are building manufacturing economies fit for the 21st century. Our goal is to create pathways to middle-class jobs, spark homegrown innovation, and ensure that cities and towns continue to be the places where we make things. Through our Communities of Practice, in-person Gatherings, and original policy research, UMA showcases current practices, programs, and people that are uplifting manufacturing and creating more equitable communities. Learn more at www.urbanmfg.org.

Methodology for the Ecosystem Mapping Process

UMA was able to survey 36 organizations in Cincinnati that support manufacturers. The survey asked about:

- The general types of services offered to manufacturers, from among the following categories: Business Operations, Access to Capital, Product Development, Real Estate, Workforce Development, and Community Building/Ombudsman Services
- Specific programs within each service category
- Specific manufacturing subsectors on which each organization might focus
- Whether organizations served the entire city, specific neighborhoods, or particular types of manufacturers (some providers have a national footprint)

Some of the visualizations may list programmatic categories without any organizations working directly in that area. In addition to enumerating existing programs, an important goal of this process was point to gaps in existing manufacturing services. Our hope is that this information is leveraged for continued—and improved—collaborations across service providers, especially to address unmet needs. We also hope that these services will be periodically re-mapped to reflect changes in this ecosystem.

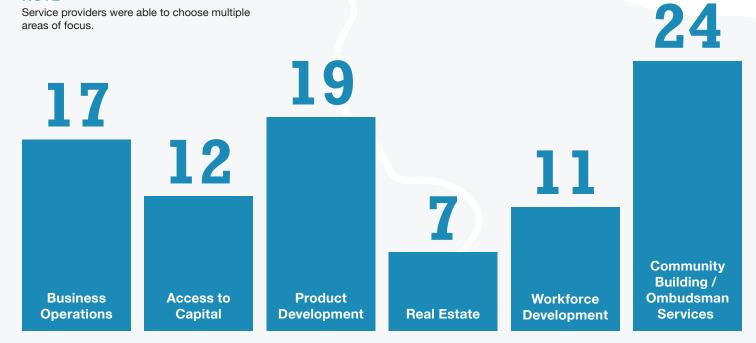
Services Provided

Service Providers

Of the 36 service providers surveyed, 67% stated that they focus on Community Building / Ombudsman Services, 53% stated they focused on Product Development, and 47% stated that they focus on Business Operations.

NOTE

Service providers were able to choose multiple areas of focus.



Se Pro Ove

| Service | SE | RVI | CES | PRC | VID | ED | SUBSECTORS SERVED | | | | | | | | | | | |
|--|---------------------|-------------------|---------------------|-------------|-----------------------|--------------------|-------------------|------------------------------|----------|--------------------------------------|---|---|-----------------|-----------------------|-------------------------------|---------------------------------------|---|----------------------------|
| Provider Overview | Business Operations | Access to Capital | Product Development | Real Estate | Workforce Development | Community Building | All Subsectors | Apparel, Textiles, & Leather | Ceramics | Chemical & Material Manufacturing | Computer & Electronics Product Manufacturing | Electrical Equipment, Appliance, & Component Manufacturing | Food & Beverage | Jewelry & Accessories | Medical Product Manufacturing | Metalwork, Machining & Fabrication | Printing &Related Support Activities | Wood Product Manufacturing |
| Artworks | | | | | | | | | | | | | | | | | | |
| Brewery District Community Urban Redevelopment Corporation | | | | | | | | | | | | | | | | | | |
| Camp Washington Community Board | | | | | | | | | | | | | | | | | | |
| Cincinnati Development Fund | | | | | | | | | | | | | | | | | | |
| Cincinnati Made | | | | | | | | | | | | | | | | | | |
| Cincinnati Museum Center | | | | | | | | | | | | | | | | | | |
| Cincinnati State Technical and Community College | | | | | | | | | | | | | | | | | | |
| Cincinnati USA Regional Chamber of Commerce | | | | | | | | | | | | | | | | | | |
| City of Cincinnati - Department of Community and Economic Development | | | | | | | | | | | | | | | | | | |
| Econogy Talent Group | | | | | | | | | | | | | | | | | | |
| Flywheel Social Enterprise Hub | | | | | | | | | | | | | | | | | | |
| Gateway Community and Technical College | | | | | | | | | | | | | | | | | | |
| Glad River Ventures | | | | | | | | | | | | | | | | | | |
| Greater Cincinnati and Northern Kentucky African American Chamber of Commerce | | | | | | | | | | | | | | | | | | |
| Greater Cincinnati Redevelopment Authority | | | | | | | | | | | | | | | | | | |
| Haile/U.S. Bank Foundation | | | | | | | | | | | | | | | | | | |
| HCDC | | | | | | | | | | | | | | | | | | |
| Hispanic Chamber Cincinnati USA | | | | | | | | | | | | | | | | | | |
| Hive 13 | | | | | | | | | | | | | | | | | | |
| Kentucky Career Center | | | | | | | | | | | | | | | | | | |
| Local Initiatives Support Corporation (LISC) Greater Cincinnati & Northern Kentucky Minority Business Accelerator - Cincinnati USA Regional Chamber | | | | | | | | | | | | | | | | | | |
| MORTAR | | | | | | | | | | | | | | | | | | |
| Northern Kentucky Tri-ED | | | | | | | | | | | | | | | | | | |
| OTR Chamber Commerce | | | | | | | | | | | | | | | | | | |
| Partners for a Competitive Workforce | | | | | | | | | | | | | | | | | | |
| REDI Cincinnati | | | | | | | | | | | | | | | | | | |
| Sew Valley | | | | | | | | | | | | | | | | | | |
| Sinclair Community College | | | | | | | | | | | | | | | | | | |

| Service | SE | RVI | CES | PRC | VID | ED | | | | SUI | BSE | СТО | RS S | SERV | /ED | | | |
|---|---------------------|-------------------|---------------------|-------------|-----------------------|--------------------|----------------|------------------------------|----------|--------------------------------------|---|---|-----------------|-----------------------|-------------------------------|---------------------------------------|---|----------------------------|
| Provider Overview | Business Operations | Access to Capital | Product Development | Real Estate | Workforce Development | Community Building | All Subsectors | Apparel, Textiles, & Leather | Ceramics | Chemical & Material Manufacturing | Computer & Electronics Product Manufacturing | Electrical Equipment, Appliance, & Component Manufacturing | Food & Beverage | Jewelry & Accessories | Medical Product Manufacturing | Metalwork, Machining & Fabrication | Printing &Related Support Activities | Wood Product Manufacturing |
| TechSolve | | | | | | | | | | | | | | | | | | |
| The Manufactory | | | | | | | | | | | | | | | | | | |
| U.S. Commercial Service - Cincinnati | | | | | | | | | | | | | | | | | | |
| University of Cincinnati | | | | | | | | | | | | | | | | | | |
| University of Cincinnati Center for Entrepreneurship & Commercialization | | | | | | | | | | | | | | | | | | |
| Upside Innovations | | | | | | | | | | | | | | | | | | |
| Walnut Hills Redevelopment Foundation | | | | | | | | | | | | | | | | | | |

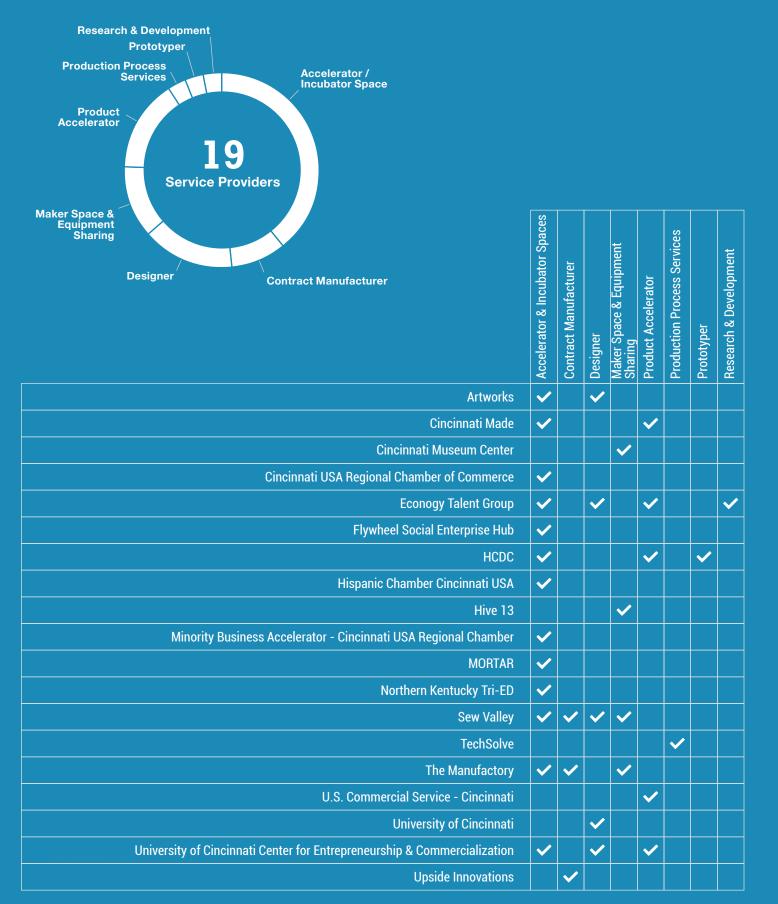
Business Operations

| Image: Construction / Distribution | Accounting Sourcing / Supply Chain Marketing / Sales Service Providers Business Planning | | | | | | | | | |
|---|---|------------|-------------------|--------------------------|-----------------------------|-------|-------------------|------------------|-------------------------|-------------------|
| Camp Washington Community BoardImage: | Distribution / | Accounting | Business Planning | Distribution / Logistics | Information Technology (IT) | Legal | Marketing / Sales | Retail Placement | Sourcing / Supply Chain | Wholesale Support |
| Cincinnati MadeImage: Cincinnati MadeImage: Cincinnati USA Regional Chamber of CommerceImage: Cincinnati USA Regional Chamber Cincinnati USAImage: Cincinnati USA Regional Chamber Cincinnati USAImage: Cincinnati USA Regional ChamberImage: Cincinnati USA Regional ChamberImag | Artworks | | ✓ | | | | | | | |
| Cincinnati USA Regional Chamber of CommerceImage: Commerce of CommerceImage: Commerce of Com | | | ✓ | | | | | | | |
| Econogy Talent GroupImage: Conogy Talent GroupImage: | | | ✓ | | | | | | | |
| Flywheel Social Enterprise HubImage: Constraint of CommerceImage: Constrai | | | | | | | | | ✓ | |
| Greater Cincinnati and Northern Kentucky African American Chamber of CommerceImage: Commerce | | | | | | | ✓ | | | |
| HCDCImage: Chamber Cincinnati USAImage: Chamber Cincinnati USAIma | | | | | | | | | | |
| Hispanic Chamber Cincinnati USAImage: Constant of the | | | | | | | | | | |
| Kentucky Career Center </td <td></td> | | | | | | | | | | |
| Minority Business Accelerator - Cincinnati USA Regional ChamberImage: Comparison of the compari | | | | | | | | | | |
| Northern Kentucky Tri-EDIIIIIIIPartners for a Competitive WorkforceII </td <td></td> | | | | | | | | | | |
| Partners for a Competitive WorkforceImage: Competitive Workf | | | ✓ | | | | | | ✓ | |
| REDI Cincinnati Image: Comparison of the comparison of t | | | | | | | | | | |
| TechSolve Image: Commercial Service - Cincinnati | | | | | | | | | V | |
| U.S. Commercial Service - Cincinnati | | | | | | | | | | |
| | | | | | | | | | | |
| | University of Cincinnati Center for Entrepreneurship & Commercialization | ✓ | ✓ | ✓ | ✓ | | ▼ √ | | | |

Access to Capital

| Philanthropy Crowdsourcing Platform | | | | | |
|---|--|------------------------|--------------------|-------------|--------------|
| Microlender Financial Investor | Community Development Financial Institution | Crowdsourcing Platform | Financial Investor | Microlender | Philanthropy |
| Artworks | | | | ✓ | |
| Cincinnati Development Fund | ✓ | | | | |
| Econogy Talent Group | | | | ✓ | |
| Glad River Ventures | | | ✓ | | |
| Greater Cincinnati and Northern Kentucky African American Chamber of Commerce | | | ~ | | |
| Greater Cincinnati Redevelopment Authority | | | | ~ | |
| Haile/U.S. Bank Foundation | | | | | ✓ |
| Hispanic Chamber Cincinnati USA | | | | ~ | ✓ |
| Local Initiatives Support Corporation (LISC) Greater Cincinnati & Northern Kentucky | ✓ | ✓ | | ✓ | |
| Minority Business Accelerator - Cincinnati USA Regional Chamber | | | ✓ | | |
| MORTAR | | | ✓ | ✓ | |
| OTR Chamber Commerce | | | | | ✓ |

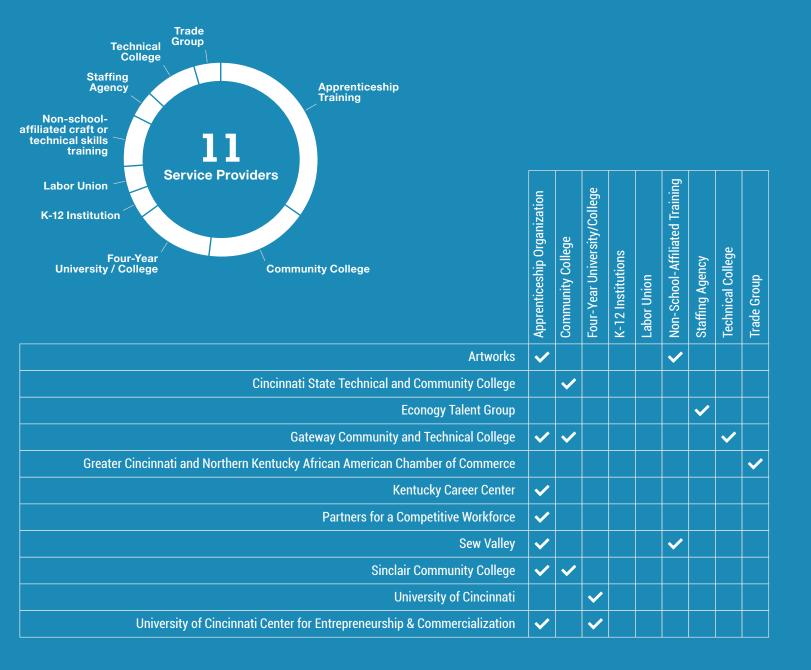
Product Development



Real Estate

| Real Estate Developer (Non-Profit) Z Service Providers Business Improvement District | Business Improvement District | Real Estate Agent | Real Estate Developer (For-Profit) | Real Estate Developer Non-Profit) |
|--|-------------------------------|-------------------|---------------------------------------|--------------------------------------|
| Camp Washington Community Board | - - | | | |
| City of Cincinnati - Department of Community and Economic Development | | | | |
| Greater Cincinnati and Northern Kentucky African American Chamber of Commerce | ▼√ | | | |
| | | | | |
| Greater Cincinnati Redevelopment Authority | | | | |
| HCDC | ✓ | | | |
| TechSolve | ~ | | | |
| Walnut Hills Redevelopment Foundation | | | | ✓ |

Workforce Development



Community Building/Ombudsman Services

| Networking Organization Advocacy | | | | | |
|---|-----------------------|--------------------|---|-------------------------|---------------------|
| Community Organizing for Industrial Business Community-Building | Advocacy Organization | Community Building | Community Organizing for Industrial Business | Networking Organization | Regulatory Services |
| Artworks | | ✓ | | ✓ | |
| Brewery District Community Urban Redevelopment Corporation | | ✓ | | ~ | |
| Camp Washington Community Board | ✓ | ✓ | ✓ | ~ | |
| Cincinnati Made | ✓ | | | | |
| Cincinnati Museum Center | | ✓ | | | |
| Cincinnati USA Regional Chamber of Commerce | ✓ | ✓ | | ✓ | |
| City of Cincinnati - Department of Community and Economic Development | ✓ | ~ | ~ | | |
| Econogy Talent Group | | | ~ | | |
| Flywheel Social Enterprise Hub | | ✓ | | ✓ | |
| Greater Cincinnati and Northern Kentucky African American Chamber of Commerce | ~ | ✓ | | ✓ | |
| Greater Cincinnati Redevelopment Authority | ~ | ✓ | ✓ | ✓ | |
| Haile/U.S. Bank Foundation | | ✓ | | | |
| HCDC | | | ✓ | ✓ | |
| Hispanic Chamber Cincinnati USA | ~ | ✓ | | ✓ | |
| Minority Business Accelerator - Cincinnati USA Regional Chamber | ~ | ✓ | | ✓ | |
| MORTAR | ~ | \checkmark | | | |
| Northern Kentucky Tri-ED | ~ | ✓ | | ✓ | |
| OTR Chamber Commerce | ~ | \checkmark | | \checkmark | |
| Partners for a Competitive Workforce | ~ | | | \checkmark | |
| Sew Valley | | ~ | | | |
| TechSolve | | ✓ | | ✓ | |
| The Manufactory | | \checkmark | | | |
| University of Cincinnati Center for Entrepreneurship & Commercialization | | ✓ | | | |
| Walnut Hills Redevelopment Foundation | | \checkmark | | | |

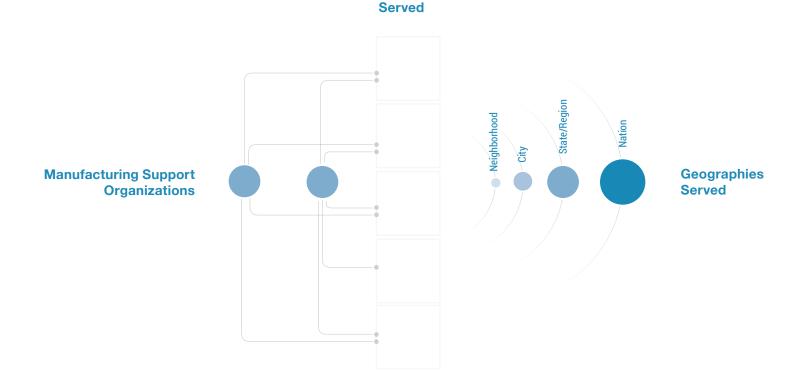
Manufacturing Subsectors Served



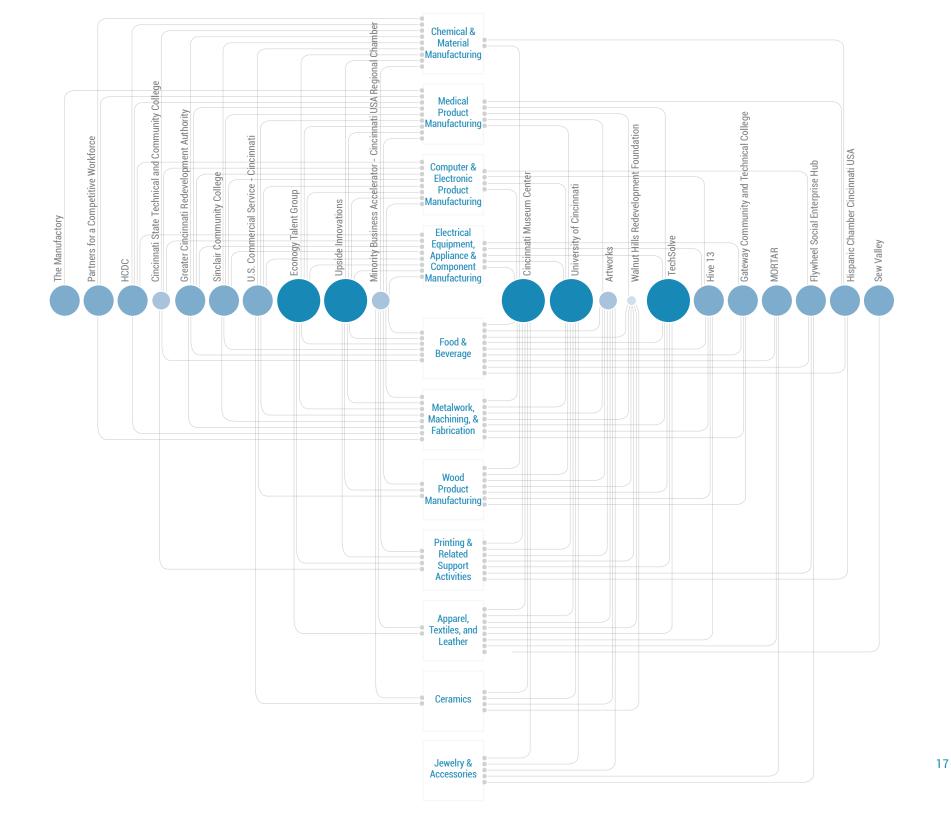
NOTE

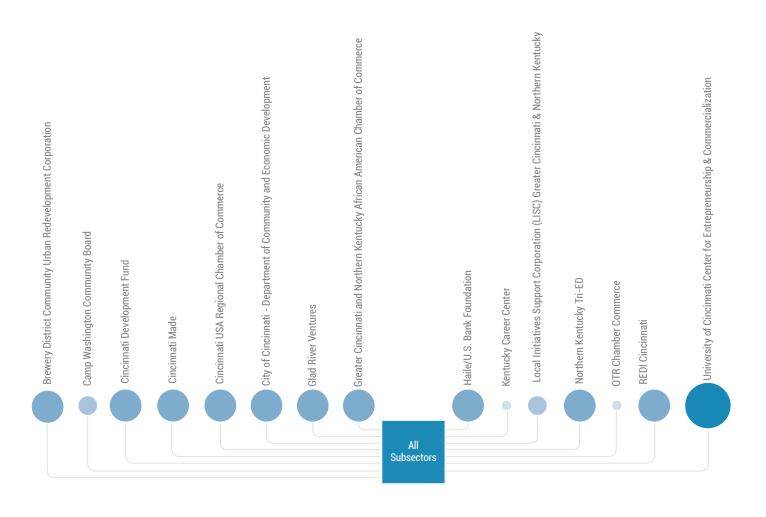
Service providers were able to select more than one subsector.

Subsectors and Geographies Served



Subsectors







The Urban Manufacturing Alliance was generously supported by our National Title Sponsors, the Ewing Marion Kauffman Foundation and Bank of America Merrill Lynch, and our National Lead Sponsors, Google and Etsy. UMA would also like to thank Local Title Sponsors The Carol Ann and Ralph V Haile Jr./U.S. Bank Foundation; PNC Bank; and the Port of Greater Cincinnati Development Authority.

